

DIPLOMA IN UI/UX Development

EXCELLENCE WITH EASE





KEY FEATURES



100% PLACEMENT ASSURANCE

Our industry aligned course and exhaustive curriculum ensures to help you achieve your dream job. You will get unlimited call supports till your placement





LIVE PROJECT BASED TRAINING

We use all the industry standard tools to give you the complete walkthrough of Live projects. Each candidate will get 2 Live projects to work upon.





IT PROFESSIONAL TRAINERS

All our trainers are IT professionals. Their expertise, guidance, and industry insights empower you to acquire the necessary skills, stay relevant in a rapidly changing field, and succeed in your IT careers.


MOCK INTERVIEW PREPARATION

Continuous mock interviews helps you to understand your preparation in better way. You can attend unlimited mock interviews to understand yourself better.



COURSE MODULES








ADDITIONAL MODULES



Soft Skills and Written Communication

Mentorship Sessions









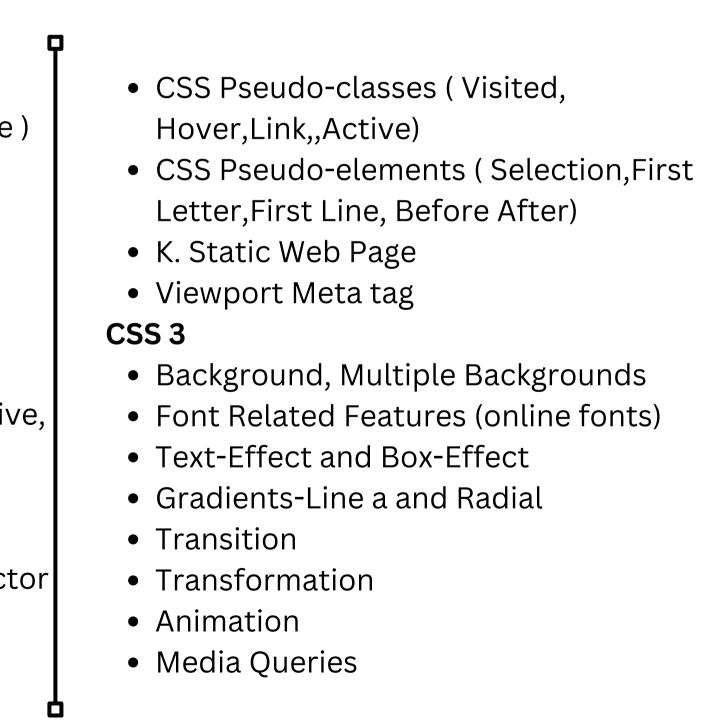
Module-1 HTML and CSS

HTML 4 and HTML 5

- Introduction of HTML
- Tag, Elements and Attributes
- Basics syntax
- Table
- List
- Forms
- Structure of HTML4 and HTML5
- Semantic and non-semantic tags
- HTML 5 Features
- New Input type Forms Attribute
- SVG
- Canvas
- Audio, Video Tag

CSS

- Attributes (ID, Class, Style, Title)
- CSS Types (Inline, Internal, External)
- Box-model
- Display Property (Block, Inline, None)
- Visibility-Hidden
- Position Property(Static, Relative, Absolute, Fixed)
- Z-index Property
- Combinators (Child Selector,Adjacent Sibling Selector
- Descendant Selector, General Sibling Selector)

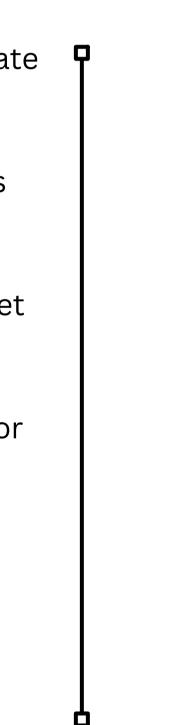




Module-2 JavaSCript

- Introduction of JavaScript
- Use of JavaScript
- Variables
- Keywords
- Data Type (Primitive, non primitive)
- JS Conditions (if, if-else)
- Conditional operators & logical operators
- Loops (for, while, do-while)
- Switch Case
- Functions
- SetTimeout and set Interval Function
- HTML DOM

- object to access and manipulate HTML using the document
- Changing HTML Elements
- Adding and Deleting Elements
- Array
- Objects
- way to access Objects (bracket Notation, Dot Notation)
- way to create Object (, Literal Way,Empty Object Constructor Way)
- Prototype
- Validations
- Events





Module-3 JQuery

- jQuery Basics
- String
- Numbers
- Boolean
- Objects
- Arrays
- Functions
- Arguments
- Scope
- Built-in Functions
- jQuery Selectors
- jQuery CSS Element Selector and ID Selector
- jQuery CSS Element Universal Selector AND Class Selector

- jQuery CSS Multiple Elements like E, F, G Selector
 - jQuery Callback Functions
 - jQuery DOM Attributes
 - Get Attribute Value
 - Set Attribute Value
 - jQuery DOM Traversing
 - Find Elements by index
 - Filtering out Elements
 - Locating Descendent Elements
 - JQuery DOM Traversing Methods
 - JQuery CSS Methods
 - Apply CSS Properties and Multiple CSS Properties

• Setting Element Width & Height

- JQuery CSS Methods
- jQuery Effects
- JQuery Effect Methods, Hide and Show
- jQuery Toggle
- jQuery Slide slideDown, slideUp, slideToggle
- jQuery Fade fadeIn, fadeOut, fadeTo
- jQuery Custom Animation
- jQuery chaining
- jQuery AJAX
- load(), get(), post(), ajax()
- jQuery JSON
- getJSON()



Module-3 (Contd.) Bootstrap

- History of Bootstrap
- Advantages of Bootstrap Framework
- What is Responsive web page?
- Major Features of Bootstrap?
- What is Mobile-First Strategy?
- Setting up Environment
- How to apply Bootstrap to Applications
- Ways to display images in various styles
- Way to display text like warning and muted?
- Regarding Carets Classes?
- How to show or hide the text in Bootstrap

Bootstrap Grid

- What is Bootstrap Grid?
- How to apply Bootstrap Grid
- What is Container?
- What is Offset Column?
- How to Reordering Columns?
- Advantages of Bootstrap Grid?
- How to Display responsive Images?
- How to change class properties?
- How to use readymade themes?
- What is Bootstrap Typography?
- How to use Typography?
- What is Bootstrap Tables?
- What is Bootstrap Form Layout?
- What is Bootstrap Button?

• What is Components of Bootstrap?

- Need of Bootstrap Components?
- Benefits of Bootstrap Components
- Types of Bootstrap Components
- Glyphicons Component
- Process to use Glyphicons Component?
- Bootstrap Dropdown Menu Component?
- What is Button Toolbar and **Button Groups**?



Module-3 (Contd.) Bootstrap

- Way to use Button Toolbar and Button Groups?
- Different Input Groups Components
- What is Tabs Components & Navigation Pills?
- How to use Tabs Components and Navigation Pills?
- Navbar Component
- Process to build a Responsive Navbar?
- How to controls to Navbar and other Add Forms?
- How to Fix the position of navbar?
- What is Breadcrumb Component? What is Pagination Component?

- How to apply Pagination in Application?
 - What is Labels / Badge Components?
 - What is Jumbotron / Page Header Components?
 - What is Thumbnail Component?
 - What is Alerts & Dismissible Alerts?
 - How to Create Progress Bar?
 - What is Media Objects Component?
 - Why Media Objects Component?
 - How to use Media Objects Component?

• What is Bootstrap List Group Component?

- What is Bootstrap Panel Component?
- How to use Bootstrap Plug-Ins
- What is Transition Plug-in?
- What Modal Dialog Box?
- What are the different Properties, Methods and Events of
- Modal Dialog Box?
- What is Scrollspy Plug-In?
- What is Tab Plug-in?
- How to use Tab Plug-in?
- What is Drop down Plug-in?
- What is Tooltip Plug-in?



Module-4 Adobe Photoshop

- Black & White to Colour
- Day To Night
- Restoration
- Image Manipulation
- Double Exposure
- Gradient Effect
- Digital Painting
- Poster Design
- Advanced Compositing
- Social Media Post
- Typography
- Matte Painting
- GIF
- Logo
- Workspace overview of Adobe Illustrator



Module-4 (Contd.) Adobe XD

- Introduction to UX
- Getting started
- What is UI vs UX
- The UX brief & persona
- Wireframing (low fidelity)
- How wide for my website
- Free UI Icons
- Footer & Lorem Ipsum
- New Pages & Artboards
- Class Project 01 Wireframe
- Prototyping & Interactivity
- Create a Popup Modal
- Class Project 02 Prototype
- Groups & Isolation Mode
- How to use symbols
- Production Video Left Nav

• Navigation Tips and Tricks

- Class Project 03 Symbols
- Mocking Up an app
- XD App on your phone
- iPhone & Android status icons
- Fixing the position
- Production Video Login
- Sharing wireframes
- Recording your interactions
- Class Project Wireframe feedback



Module-5 Adobe Illustrator & Figma

- Masking and wrapping
- Working with text (Typography)
- Understanding Effects & Filters (Logo)
- Create layouts with using perspectives
- Color the illustrations by using flat color and gradients
- Logo Designing
- Design Magazine cover
- Design Advertisement -1(News Paper, Branding)
- Design Flyer (Product Launch)
- Printing techniques

- Navigation Tips and Tricks
- Class Project 03 Symbols
- Mocking Up an app
- XD App on your phone
- iPhone & Android status icons
- Fixing the position
- Production Video Login
- Sharing wireframes

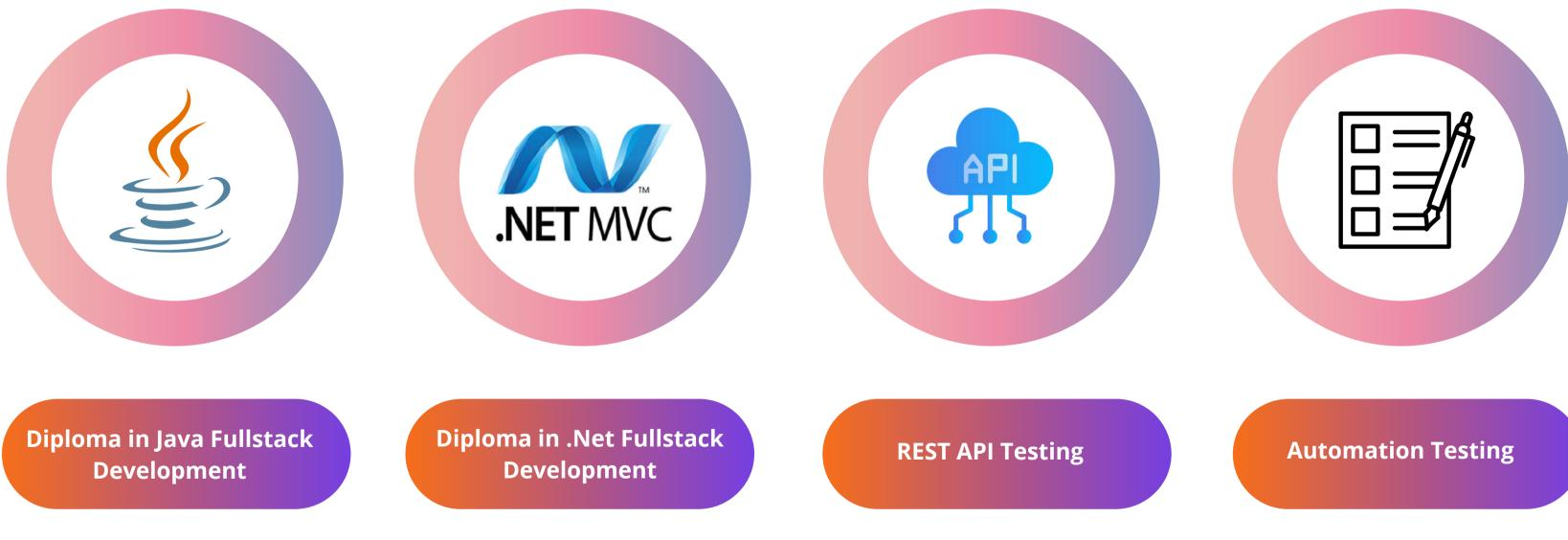
- Recording your interactions
- Class Project Wireframe feedback

Flgma

- Introduction
- Overview of Figma Features
- What is User Experience Design?
- Overview of the Design Process
- Getting Started with Figma
- Navigating the Figma User Interface
- Designing a Web Application
- Working with UI Elements and Content
- Making a Design Responsive
- Exporting the Design
- Reusing Design Elements
- Creating a Portfolio Project
- Managing Requirements
- Best Practices for Delivering a Polished Design



OUR OTHER COURSES





Read Our Reviews on Google

★★★★★ 4.9/5







Contact Us

+91-9130502135 | 8484831616



info@testingshastra.com



www.testingshastra.com

0

504, Ganeesham E, Pimple Saudagar Pune





TESTING SHASTRA

Then a Vou

EXCELLENCE WITH EASE

